Running With Scissors Quilters Presents:

Crossroads – Full Day Workshop

Join the Running With Scissors Quilters team and learn this unique method to make a six-

pointed star in a square using the new Six In A Square © tool.







Fabric Requirements	
Star Points	1/4 yard of 3 fabrics
Background	1¼ yards
Inner Border	½ yard
Outer Border / Binding	1¼ yards
Backing	3 yards

Project Size: 44" x 44" Wall hanging or baby quilt.

Required: Six in a Square© Tool

• Welcome letter will provide detailed pre-cutting

CLASS INFORMATION


information.


• Requires the Six In A Square Tool - \$31.96

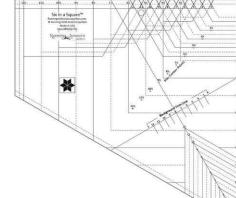


SIX IN A SQUARE[©] Tool – Where 60 degrees meets 90!

• A trim-down method for making six • Use one tool from start to finish pointed stars that fit in a square. • Only \$37.50







Patterns for this tool can be viewed on our website; runningwithscissorsquilters.com